HaptiX: Vibrotactile Haptic Feedback for Communication of 3D Directional Cues

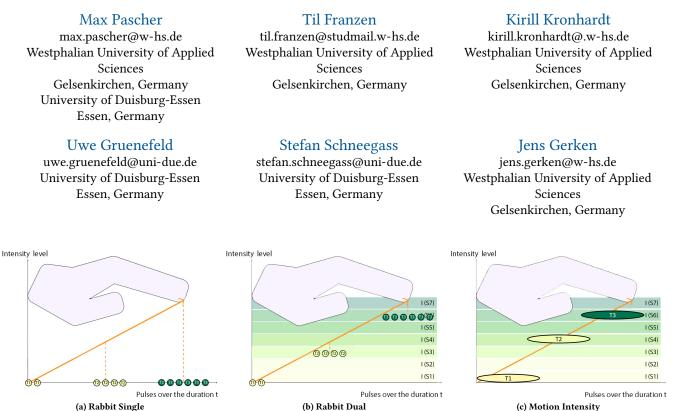


Figure 1: Coding of the gradient for a) *Rabbit Single*, (b) *Rabbit Dual*, and (c) *Motion Intensity*. The orange arrow represents the gradient of the directional cue with an intended increase over time. The timing, duration, number of pulses, and intensity (S1 – S7) of the three actuators (T1 – T3) are illustrated for each condition.

ABSTRACT

In Human-Computer-Interaction, vibrotactile haptic feedback offers the advantage of being independent of any visual perception of the environment. Most importantly, the user's field of view is not obscured by user interface elements, and the visual sense is not unnecessarily strained. This is especially advantageous when the visual channel is already busy, or the visual sense is limited. We developed three design variants based on different vibrotactile illusions to communicate 3D directional cues. In particular, we explored two variants based on the vibrotactile illusion of the cutaneous rabbit and one based on apparent vibrotactile motion. To communicate gradient information, we combined these with pulsebased and intensity-based mapping. A subsequent study showed

Permission to make digital or hard copies of part or all of this work for personal or classroom use is granted without fee provided that copies are not made or distributed for profit or commercial advantage and that copies bear this notice and the full citation on the first page. Copyrights for third-party components of this work must be honored. For all other uses, contact the owner/author(s). *CHI EA '23, April 23–28, 2023, Hamburg, Germany*

© 2023 Copyright held by the owner/author(s).

ACM ISBN 978-1-4503-9422-2/23/04.

https://doi.org/10.1145/3544549.3585601

that the pulse-based variants based on the vibrotactile illusion of the cutaneous rabbit are suitable for communicating both directional and gradient characteristics. The results further show that a representation of 3D directions via vibrations can be effective and beneficial.

CCS CONCEPTS

• Human-centered computing → User centered design; Haptic devices; • Hardware → Haptic devices; • Computing methodologies → Virtual reality.

KEYWORDS

directional cues, haptic feedback, vibrotactile feedback

ACM Reference Format:

Max Pascher, Til Franzen, Kirill Kronhardt, Uwe Gruenefeld, Stefan Schneegass, and Jens Gerken. 2023. HaptiX: Vibrotactile Haptic Feedback for Communication of 3D Directional Cues. In *Extended Abstracts of the 2023 CHI Conference on Human Factors in Computing Systems (CHI EA '23)*, *April 23–28, 2023, Hamburg, Germany.* ACM, New York, NY, USA, 8 pages. https://doi.org/10.1145/3544549.3585601

1 INTRODUCTION

People perceive objects in their environment primarily through their sense of sight. However, this ability can be reduced or not possible at all in certain situations. Objects might be covered by other things / user interface (UI) elements (visual clutter) or be outside the human field of view. In addition, visual perception may be limited or impossible due to visual impairments. Previous research has shown that the haptic modality can, to some extent, compensate for the lack of visual information and outperform audio-based cues [3]. It can also be applied in combination with other modalities and can offer an additional information channel if, for example, the visual channel is overloaded due to distracting information [5, 14].

Directing attention, guiding, and transmitting patterns via vibrotactile signals have already been researched and found to be useful feedback modalities [11, 12, 26]. Barralon et al. studied pattern recognition using a vibrotactile belt with eight actuators and tasked participants to select the corresponding correct visual representation [2]. Lee and Starner proposed *BuzzWear*, a wearable tactile display with three vibration actuators for notification purposes that function by modulating intensity, pattern, direction, and starting point [16]. After 40 minutes of training, subjects could distinguish between the 24 patterns with up to 99% accuracy. Vibrotactile feedback is also used in the context of guidance. Here, a study by Lehtinen et al., used a vibrotactile glove to support a visual search task on a flat plane on a wall [17].

However, a common challenge is that tactile displays have a limited resolution. Therefore, researchers have simulated smooth movement patterns with the help of tactile illusions [6], such as *Phantom Sensations* [1, 19], *Apparent Tactile Motion* [4, 15, 23], and *Cutaneous Rabbit* [7, 18, 21, 24]. Tan et al. conducted a study using a 3 x 3 tactile display and applied the *Cutaneous Rabbit* sensation to explore the communication of eight 2D directional cues (north, northeast, east, southeast, south, southwest, west, and northwest) and the successful recognition of these cues [25].

While previous work focused on 2D directional cues (e.g., [25]) or allowed users to feel directions upon approach with their hand (e.g., [11]), we are not aware of any work that aims to communicate 3D directional cues. In particular, our work differs from approaches such as [12], who aim to push or pull the hand toward a known target in 3D space but who therefore do not actually need to encode 3D information for the vibration pattern itself. It also differs from work such as [27] which used a Tactile Vision Substitution System (TVSS) to communicate 3D shapes of a static object by directly mapping image features such as contours on a 20 x 20 tactile display.

Our approach builds on the idea of Tan et al. [25] to communicate 2D directions. We combine their base with pulse or intensity mapping to simultaneously communicate the gradient. Furthermore, we explore the influences of different haptic illusions (i.e., *Cutaneous Rabbit* and *Apparent Tactile Motion*) on the comprehension of directional cues. Our work contributes three specific design proposals for communicating 3D directional cues as well as a study on the effectiveness and subjective experience of this non-visual approach to direction mapping.

2 CONCEPT

Within the scope of our experiment, three variants were developed to map vibrotactile 3D directional cues. For the 2D direction, the vibrotactile illusions of the *Cutaneous Rabbit* and *Apparent Tactile Motion* were used. We extended these by a pulse- and intensitybased approach to communicating the gradient of the 3D directional cue (see Figure 1).

2.1 *Rabbit Single*: Cutaneous Rabbit with Pulse-based Approach

This condition is based on the *Cutaneous Rabbit* for communicating 2D direction, a tactical illusion that can influence the design of vibrotactile patterns. This illusion was discovered in 1972 by Geldard [8]. The sequence of taps on different vibrotactile actuators is perceived as a continuous movement between the different points. Each directional cue is abstracted using three control points for the actuators (illustrated as dashed lines in Figure 1). Depending on the distance resulting from the gradient of the directional cue, the number of pulses triggered at each actuator is determined in a range of 1 - 7 with a Burst Duration (BD) of 125ms, an Inter-Stimulus Interval (ISI) between pulses of 50ms, and an Inter-Burst Interval (IBI) between actuators of 100ms. The closer the control point of the direction cue is to the hand, the higher the number of vibration pulses (see Figure 1a).

2.2 Rabbit Dual: Cutaneous Rabbit with a Pulseand Intensity-based Combined Approach

Rabbit Dual is based on *Rabbit Single* but includes a second additional encoding for the gradient of the 3D directional cue. In addition to the number of pulses, we mapped three different intensity levels on the distance of the directional cue to the palm (see Figure 1b). We based the distinct intensity levels on prior work by Gescheider et al., who measured a just noticeable relative difference threshold – Just-Noticeable Difference (JND) – with values of 0.26 at 4 dB above the perceptual threshold [9]. To communicate and distinguish between up- and downward gradients, three distinct intensity levels were selected - a baseline level in the middle and one low- as well as one high-intensity level. The anticipated benefit of this condition was that gradient comprehension would be improved due to the dual encoding.

2.3 *Motion Intensity*: Apparent Tactile Motion with Intensity-based Approach

This condition applied the same intensity mapping for the gradient as *Rabbit Dual*, but without the pulses. In contrast to the *Cutaneous Rabbit sensation with distinct pulses as in <i>Rabbit Single* and *Rabbit Dual*, here we applied the vibrotactile illusion of *Apparent Tactile Motion.* This was first studied in the early 20th century by Burtt [4] and is commonly referred to as the *Phi Phenomenon*. The illusion is created by an overlap in the start times of two actuators – Inter-Stimulus Onset Asynchrony (SOA), calculated as SOA = 0.32d +47.3ms, where *d* is the vibration period of an actuator – 450ms. Instead of two individual actuators, a single stimulus is perceived as moving from the position of the first triggered actuator T1 to the second actuator T2 – or from actuator T2 to T3 (see Figure 1c). A

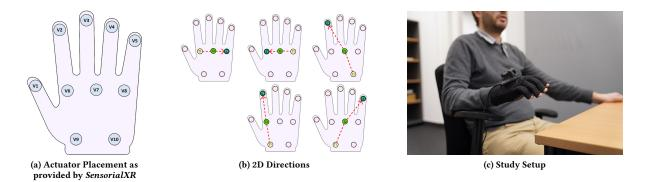


Figure 2: For the 2D directional cues, we used (a) the placement of all actuators across the hand to (b) communicate five different directions. Here, (c) illustrates the study setup, with the arm resting on the armrest while the hand is in the air.

potential benefit of this illusion is that it may feel more like a natural movement, as it disguises the limited number of actuators. After pilot tests, a starting intensity value of 0.22 and a JND value of 0.3 were chosen, which made the intensity levels easily distinguishable. Thus, a total of seven possible intensity levels were defined.

2.4 Implementation

To develop our approach, we use the 3D game engine Unreal Engine 4 optimized for usage with a Meta Quest 2 Virtual Reality (VR) Head-Mounted Display (HMD). This allows for the use of a virtual environment in which the participants can concentrate purely on the haptic feedback without being visually distracted. It also provides a simple way to visually explain the directional cues to the participants and record their responses for rating scales. As a haptic display, we chose the SensorialXR glove as a commercially available device with Software Development Kit (SDK) interface to the Unreal Engine 4. With ten actuators – Linear Resonant Actuator (LRA) vibration motors, fixed in place – (see Figure 2a), SensorialXR gloves are among the models with the most vibration motors per hand. Thus, they offer the potential to map the 3D directional cues with the highest possible vibrotactile resolution [22].

3 STUDY

We conducted a within-subjects experiment with 14 participants to explore and understand the differences and similarities between the three presented designs for vibrotactile feedback (independent variable) regarding their effectiveness in communicating 3D directional cues. As participants were supposed to feel and comprehend directional cues without any additional visual feedback, we conducted the study in person and within a neutral VR environment, which allowed participants to focus entirely on the vibrotactile feedback. The age of participants ranged from 21 to 31 years, with a mean age of 25.71 years (M = 25.71, SD = 2.972). Four were female, ten were male, and all were university students of various subjects. None of the participants reported any visual impairment, and all were right-handed.

3.1 Procedure

The study was conducted in multiple comparable physical localities. Before commencing, participants were fully informed about the project objective and the various tasks they had to complete. Each participant gave their full and informed consent to partake in the study, have video and audio recordings taken, and have all the relevant data documented. Participants wore a HMD on their head and a vibrotactile glove on the right hand while being asked to keep their right arm rested on an armrest with the palm facing down (see Figure 2c) to avoid any external factors. In the left hand, participants held a controller to control the VR environment.

For each condition, each participant performed six training trials. For each trial, the vibrotactile feedback was repeated three times, and a corresponding visualization was shown to indicate the direction in 3D supporting the participant's mental model. For the actual task, participants were shown a neutral-colored background in VR without any visual representations of the 3D direction. Participants were able to trigger the start of the trial with the VR motion controller. In total, they completed 30 measured trials per condition, resulting in 90 measured trials per participant and 1,260 measured trials in total. The 30 trials consisted of 2 (blocks) x 5 (2D direction) x 3 (gradient). The variable 2D direction represented a typical set of five possible mappings of straight horizontal, vertical and diagonal directions, which were physically located on the surface of the hand (see Figure 2b). They represented the direction in x-z-coordinates of the overall 3D directional vector. The gradient encoded the direction in y-coordinates: either up, down, or neither any gradient. To counter learning and fatigue effects, we applied a Balanced Latin Square design for the order of the three conditions. The order of trials was randomized within each block. Between each condition, participants were able to rest their hand for five minutes. The average session lasted for 45 minutes and concluded with a debriefing. Non of the participants mentioned any sensory or muscle fatigue. Participants received 15 EUR in compensation.

3.2 Variables and Research Questions

For dependent variables, we measured the accuracy of the comprehension of the 2D direction (x-axis, z-axis) and the gradient (y-axis). We are measuring the two variables (2D direction and gradient)

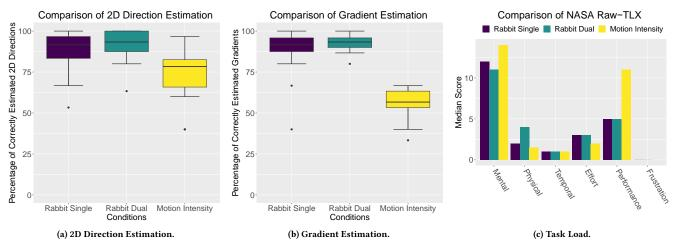


Figure 3: Measured performance for 2D direction and gradient estimation as well as task load measured with the NASA Raw-TLX (lower score is better). For the task load subscale "frustration" no bars are visible because all three conditions have a median score of 0.

separately, as commonly done within the research community (e.g., estimation of direction and distance for HMDs [10]). The main reasoning here is that orientation in 3D space and especially describing directions in 3D can be challenging for participants and could negatively affect the validity of the measurements. To do so, we presented participants with a UI panel in VR after each trial. The panel showed five pictures with all 2D directions in a top-down view and, subsequently, three pictures of all gradients in a lateral view. Participants used the VR controller to select the fitting representation for each. These two variables were measured with a binary outcome (correct, incorrect) and summarized as percentages of correctly identified outcomes across all trials per person and condition (ratio scale). In addition, we measured mental workload after each condition via the NASA Raw-Task Load Index (NASA RTLX) [13] and additional Likert-scale statements regarding the comprehensibility of the directional cue. We also collected qualitative feedback in a semi-structured interview after each condition as well as at the end of the study, which is when we also asked participants to rank the three conditions.

As the study is exploratory in nature, we were interested in finding out more about the specific features of our three feedback conditions. In particular, we were interested in the following research questions:

RQ1: Do multiple encodings of gradient, as in the condition *Rabbit Dual*, improve the comprehension of gradient information and reduce mental workload?

RQ2: Does apparent movement, as in the condition *Intensity*, improve comprehension of 2D direction? We assume that to be the case as the transition by overlapping of vibration between the actuators may be easier to comprehend and interpret as a path compared to the sensation of isolated pulses as for the *Rabbit* conditions.

RQ3: How would participants experience and rate vibrotactile communication of 3D direction overall and with regard to each individual condition?

4 RESULTS

For our applied inferential statistics, we distinguished between ratio and ordinal data. The estimation percentages for 2D direction and gradient are ratio data, while the Likert items – including task load – are ordinal data. For ratio data only, we first applied a Shapiro-Wilk test to check for normality. We found that none of our ratio data is normally distributed. Thus, we treated all our data in the same way and directly applied non-parametric tests, specifically Friedman tests. Thereafter, we conducted Wilcoxon Signed-rank tests with Bonferroni correction for our post-hoc analysis. The effect sizes of the Wilcoxon tests are reported as r (r: >0.1 small, >0.3 medium, and >0.5 large effect).

4.1 Estimation of 2D Direction

We asked participants to estimate the two-dimensional direction on a ground plane. The median (interquartile range) percentages of correct 2D direction estimations for each condition are (in descending order): Rabbit Dual =93.3% (IQR=12.5%), Rabbit Single =91.7% (IQR=13.3%), and Motion Intensity =78.3% (IQR=16.7%). All percentages are compared in Figure 3a. Since our data is not normally distributed (p<0.01), we directly ran a Friedman test that revealed a significant effect of condition on 2D direction estimation $(\chi^2(2)=17.70, p<0.001, N=14)$. Post-hoc tests showed significant differences between Rabbit Single and Motion Intensity (W=83, Z=2.62, p=0.018, r=0.50) as well as Rabbit Dual and Motion Intensity (W=0, Z=-3.30, p<0.001, r=0.62). However, we did not find a significant difference between Rabbit Single and Rabbit Dual (W=15, Z=-1.88, p=0.182). Here, we can conclude that both Rabbit Single and Rabbit Dual result in better estimation performance for 2D direction than Motion Intensity.

4.2 Estimation of Gradient

We asked participants to estimate the gradient behavior of the communicated cue. The median (interquartile range) percentages of HaptiX: Vibrotactile Haptic Feedback for Communication of 3D Directional Cues

Table 1: Pairwise comparisons for individual	statements, Bonferroni-adjusted,	, p-values: <0.05 (*), <0.01 (**), :	and <0.001 (***).
		1	

	Rabbit Single	vs. Dual	Rabbit Single vs. Motion Intensity			Rabbit Dual vs. Motion Intensity		
Statement	test statistic	p-value	test statistic	p-value	effect size	test statistic	p-value	effect size
S1	Z= 0.00	p=1.000	Z=2.89	p<.001***	r=0.55	Z=3.04	p=.004**	r=0.57
S2	Z=-0.07	p=1.000	Z=2.58	p=.029*	r=0.49	Z=2.80	p=.013*	r=0.53
S3	Z=-1.17	p=0.838	Z=3.06	p=.003**	r=0.58	Z=2.97	p=.003**	r=0.56
S4	Z=-0.17	p=1.000	Z=2.84	p=.006**	r=0.54	Z=2.69	p=.018*	r=0.51

correct gradient estimations for each condition are (in descending order): Rabbit Dual =93.3% (IQR=5.8%), Rabbit Single =91.7% (IQR=8.3%), and Motion Intensity =56.7% (IQR=10.0%). All percentages are compared in Figure 3b. Since our data is not normally distributed (p<0.001), we ran a Friedman test that revealed a significant effect of condition on gradient estimation ($\chi^2(2)$ =19.00, p<0.001, N=14). Post-hoc tests showed significant differences between Rabbit Single and Motion Intensity (W=102, Z=3.11, p=0.002, r=0.59) as well as Rabbit Dual and Motion Intensity (W=0, Z=-3.30, p<0.001, r=0.62). However, we did not find a significant difference between Rabbit Single and Rabbit Dual (W=30, Z=-1.42, p=0.501). Here, we can conclude that both Rabbit Single and Rabbit Dual result in better gradient estimation performance than Motion Intensity.

4.3 Task Load

The results of task load ratings as measured by the NASA RTLX [13] are shown in Figure 3c. The median (interquartile range) task load scores for each condition are (in ascending order): *Rabbit Single* =22.5 (IQR=12.7), *Rabbit Dual* =24.5 (IQR=7.9), and *Motion Intensity* =28.3 (IQR=20.0). We ran a Friedman test that revealed a significant effect of condition on task load (χ^2 (2)=13.50, p=0.001, N=14). Posthoc tests showed a significant difference between *Rabbit Dual* and *Motion Intensity* >(W=105, Z=3.30, p<0.001, r=0.62). However, we did not find any significant differences between *Rabbit Single* and *Rabbit Dual* (W=39, Z=0.00, p=1.000) or between *Rabbit Single* and *Motion Intensity* (W=20, Z=-2.04, p=0.120). Here, we can conclude that *Rabbit Dual* induces a lower task load than *Motion Intensity*.

4.4 Individual Statements and Preferences

After each condition, we asked participants to rate four statements, each on a 7-point Likert scale (1=strongly disagree, 7=strongly agree). The results and statements are shown in Figure 4. We found significant main effects for all four statements (N=14; S1: $\chi^2(2)=14.09$, p<0.001; S2: $\chi^2(2)=11.35$, p=0.003; S3: $\chi^2(2)=17.08$, p<0.001; S4: $\chi^2(2)=12.79$, p=0.002). Pairwise comparisons are shown in Table 1. Here, we can conclude that *Rabbit Single* and *Rabbit Dual* are rated significantly more positively than *Motion Intensity* for all four statements. No difference was found between *Rabbit Single* and *Rabbit Dual*. Regarding *overall preference*, eight participants preferred *Rabbit Dual*, while six voted for *Rabbit Single* as their favorite. None of the participants preferred *Motion Intensity*.

4.5 Interviews

During the interviews, participants were explicitly asked to comment on the duration of the vibration as well as what may have eased or hindered their comprehension. They also had to explain their overall preference and comment on the overall experience and sensation of interpreting 3D directional cues via vibrotactile feedback. For the analysis, the verbal data was first transcribed by one author and then summarized. The statements were then counted for each question. In addition, across all questions, we applied open coding to identify hidden themes. Data from one interview (P2) was not recorded due to a technical issue. Therefore, only the data from 13 participants was included.

Regarding the duration of the vibration, both Rabbit conditions were perceived as having adequate duration (Rabbit Single: 10 vs 3 who thought it could have been longer; Rabbit Dual: 13:0), while 10 participants would have preferred a longer duration for Motion Intensity. For the latter, participants struggled to feel the gradient correctly, as mentioned by five participants (e.g., P7 said that the "[duration was] a little bit short, enough for [2D] direction, but for intensity [gradient] it was really bad.") The varying strength of the vibration was also an issue, as the most distant control point was criticized as having a too weak vibration, which meant that "some vibrations got lost" (P5). This also interfered with the comprehension of 2D direction. The smooth transition of movement in Motion Intensity was still found to be a pleasant experience, but the mentioned drawbacks regarding the gradient detection prevailed, according to P4 (RQ2). When comparing pulse with intensity for the mapping of gradient, P12 noted an interesting further advantage of pulse, as "One could decide about the gradient in retrospect even if one wasn't sure before. When the last actuator vibrated many times, then it must have been an upwards gradient." This also implicitly highlights the problem of immediacy, which required attention and did not allow repetition of the feedback. As P10 put it, "in case you did not fully pay attention, there wasn't a repeat to make sure." This sentiment was echoed by P12. Consequently, the dual encoding of a gradient in the Rabbit Dual condition was cited by most as the main reason for preferring that condition (RQ1). P11 noted, "I did not just have the number of pulses, but in addition the intensity and that somehow better stuck in my head."

5 DISCUSSION

Overall, responses during the interview and the quantitative data are in agreement. They show significant and substantial advantages of *Rabbit Single* and *Rabbit Dual* compared to *Motion Intensity*, which we did not expect in such clarity. The parity between these two then is again visible from all angles, with preference being

CHI EA '23, April 23-28, 2023, Hamburg, Germany

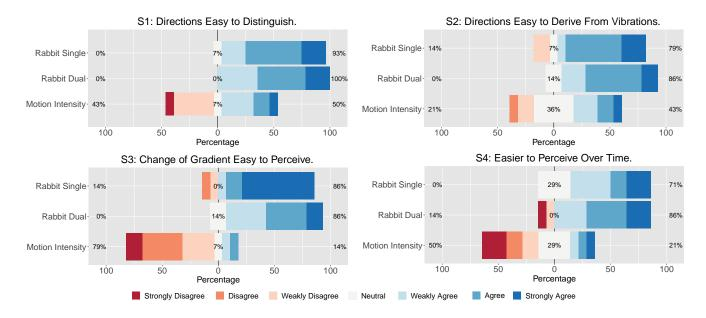


Figure 4: Participant responses to the four rated statements (Likert items ranging from 1: strongly disagree to 7: strongly agree).

nearly balanced (8 vs. 6). Still, the interviews showed that for Motion Intensity, participants did like the smooth transition between the individual feedback factors, which however failed to have a measurable advantage (RQ2). A main reason for this may be that we found that the mechanisms to communicate 2D direction and gradient can interfere with one another. In particular, the intensity gradient mapping had a negative effect on the 2D direction mapping in Motion Intensity, as the minimum vibration sometimes "got lost" (P5), when users did not pay close attention. While pre-tests suggested otherwise, individual differences among the perception of our participants as well as potential fitting issues with the glove (see limitations below) may have resulted in this issue. From the comments of participants, we have to assume that Rabbit Dual was affected by this problem as well, although to a lesser degree; the simultaneous pulse mapping implicitly included repeated vibrations of the same actuator at least twice.

Our analysis also showed that the type of feedback may require more training for participants to get accustomed to. P13 summarized this point nicely: "Maybe if you market that [...] and someone develops a game for it [...], then I might like it, and in a year, no one can imagine a world without it." Others noted the effort involved, with P10 saying they "found that it was really exhausting since you are not used to it." Still, the overall experience of using vibrotactile feedback to interpret 3D directional cues was described as "surprisingly good" (P7) and prompted many ideas for use cases, such as medical scenarios (operating table with limited visuals), people with visual impairments in daily life as well as when driving a bike or motorcycle.

Limitations: As an exploratory study, our results should be perceived as preliminary and require further testing and confirmation. In particular, our results may be limited due to the number of participants (14), which also led to the design not being fully balanced. In addition, all participants in our study were right-handed, which could affect our results. We also found that more training may be required to compensate for initial learning effects, as the type of feedback is so unusual and novel for participants. In addition, the *SensorialXR* glove only provides a fixed setting of the actuators and offers a "one-size-fits-all" size, which showed to be problematic for some users with smaller hands, where the actuators were not always in tight contact with the skin. For future research prototypes adding additional Velcro around the actuators might help.

6 CONCLUSION

This work aimed to explore different design approaches to communicate three-dimensional directional cues with vibrotactile feedback. We developed two conditions based on the Cutaneous Rabbit illusion and one based on Apparent Tactile Motion to communicate 2D direction. The gradient of the overall 3D direction was then encoded by the number of discrete vibration pulses, the vibration intensity, or a combination of both. Our study showed that threedimensional directional cues can be communicated by Rabbit Single and Rabbit Dual with a high success rate for both the 2D direction and gradient (median for Rabbit Single: 91.7%, Rabbit Dual: 93.3%) - significantly better compared to Motion Intensity. With respect to our research questions, we found partial evidence for RQ1, as multiple participants specifically mentioned the dual mapping for gradient as a benefit. Still, for the quantitative data, both Rabbit conditions performed more or less identical. RQ2 has to be dismissed at this point. However, as revealed by our qualitative analysis, we believe that the Apparent Tactile Motion illusion can also be a viable option for future designs, as the smooth transition between actuators was appreciated by participants. The challenge will lie in overcoming the inferences we found between 2D directional and gradient intensity mapping.

HaptiX: Vibrotactile Haptic Feedback for Communication of 3D Directional Cues

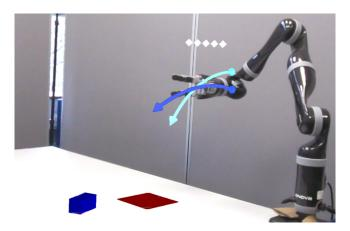


Figure 5: An assistive robotic arm with AI-created directional movement recommendations. The cyan arrow indicate the current movement direction of the arm, while the blue arrow shows the recommendation, which would be mapped as 3D directional cues on the glove. Note: The cyan and blue arrows are only for presentation purposes.

Future Research: In our work, we aim to apply this approach to communicate the intended movements [20] of a semi-autonomous robot in collaborative scenarios, where vision alone may not be sufficient to successfully predict robot motion. In Figure 5 an assistive robot arm is illustrated, which is manually controlled by the user but is supported through an Artificial Intelligence (AI) which provides real time directional movement recommendations. Here, our approach could be used to map these directional movement recommendations as vibration input on the hand. Changes in the intensity of the actuators indicate the amount of directional change, thus enabling the user to better imagine the generated trajectory. We also encourage researchers to both replicate our design and study and apply it to different use cases. Future research should also investigate variables such as the effect of higher-resolution tactile displays, different setting of actuators, or other approaches to encode gradient (e.g. through different vibration frequencies, varying linear and non-linear intensity levels), which were not possible with the SensorialXR technology. Furthermore, results of our study should also be evaluated with participants with a dominant left hand or their non-dominant hand.

REFERENCES

- David S. Alles. 1970. Information Transmission by Phantom Sensations. *IEEE Transactions on Man-Machine Systems* 11, 1 (1970), 85–91. https://doi.org/10.1109/TMMS.1970.299967
- [2] Pierre Barralon, Ginna Ng, Guy A. Dumont, Stephan K. W. Schwarz, and J. Mark Ansermino. 2009. Design of Rhythm-Based Vibrotactile Stimuli Around the Waist: Evaluation of Two Encoding Parameters. *IEEE Transactions on Systems*, *Man, and Cybernetics - Part A: Systems and Humans* 39, 5 (2009), 1062–1073. https://doi.org/10.1109/TSMCA.2009.2025026
- [3] Jennifer L. Burke, Matthew S. Prewett, Ashley A. Gray, Liuquin Yang, Frederick R.B. Stilson, Michael D. Coovert, Linda R. Elliot, and Elizabeth Redden. 2006. Comparing the effects of visual-auditory and visual-tactile feedback on user performance: A meta-analysis. In *ICMI'06 (ICMI'06: 8th International Conference on Multimodal Interfaces, Conference Proceeding)*. 108–117. https://doi.org/10. 1145/1180995.1181017 null; Conference date: 02-11-2006 Through 04-11-2006.
- [4] Harold Ernest Burtt. 1917. Tactual illusions of movement. Journal of Experimental Psychology 2 (10 1917), 371–385.

CHI EA '23, April 23-28, 2023, Hamburg, Germany

- [5] Taizhou Chen, Yi-Shiun Wu, and Kening Zhu. 2018. Investigating Different Modalities of Directional Cues for Multi-Task Visual-Searching Scenario in Virtual Reality. In Proceedings of the 24th ACM Symposium on Virtual Reality Software and Technology (Tokyo, Japan) (VRST '18). Association for Computing Machinery, New York, NY, USA, Article 41, 5 pages. https://doi.org/10.1145/3281505.3281516
- [6] R. W. Cholewiak and A. A. Collins. 2000. The generation of vibrotactile patterns on a linear array: influences of body site, time, and presentation mode. *Perception* & *Psychophysics* 62, 6 (2000), 1220–1235. https://doi.org/10.3758/bf03212124
- [7] Frank A. Geldard. 1975. Sensory saltation : metastability in the perceptual world / Frank A. Geldard. Lawrence Erlbaum Associates ; distributed by the Halsted Press Division of Wiley Hillsdale, N.J. : New York. 133 p. : pages.
- [8] Frank A. Geldard and Carl E. Sherrick. 1972. The Cutaneous "Rabbit": A Perceptual Illusion. Science 178, 4057 (1972), 178–179. https://doi.org/10.1126/science.178. 4057.178 arXiv:https://www.science.org/doi/pdf/10.1126/science.178.4057.178
- [9] George A. Gescheider, Stanley J. Bolanowski, Ronald T. Verrillo, D J Arpajian, and T F Ryan. 1990. Vibrotactile intensity discrimination measured by three methods. *The Journal of the Acoustical Society of America* 87 1 (1990), 330–8.
- [10] Uwe Gruenefeld, Dag Ennenga, Abdallah El Ali, Wilko Heuten, and Susanne Boll. 2017. EyeSee360. In Proceedings of the 5th Symposium on Spatial User Interaction. ACM. https://doi.org/10.1145/3131277.3132175
- [11] Stefan Grushko, Aleš Vysocký, Dominik Heczko, and Zdenko Bobovský. 2021. Intuitive Spatial Tactile Feedback for Better Awareness about Robot Trajectory during Human-Robot Collaboration. Sensors (Basel, Switzerland) 21, 17 (2021). https://doi.org/10.3390/s21175748
- [12] Sebastian Günther, Florian Müller, Markus Funk, Jan Kirchner, Niloofar Dezfuli, and Max Mühlhäuser. 2018. TactileGlove: TactileGlove: Assistive Spatial Guidance in 3D Space through Vibrotactile Navigation. In Proceedings of the 11th PErvasive Technologies Related to Assistive Environments Conference. ACM, New York, NY, USA, 273–280. https://doi.org/10.1145/3197768.3197788
- [13] Sandra G. Hart and Lowell E. Staveland. 1988. Development of NASA-TLX (Task Load Index): Results of Empirical and Theoretical Research. In Advances in Psychology. Elsevier, Amsterdam, The Netherlands, 139–183. https://doi.org/10. 1016/s0166-4115(08)62386-9
- [14] Oliver Beren Kaul and Michael Rohs. 2016. HapticHead: 3D Guidance and Target Acquisition through a Vibrotactile Grid. Proceedings of the 2016 CHI Conference Extended Abstracts on Human Factors in Computing Systems (2016).
- [15] Jacob H. Kirman. 1974. Tactile apparent movement: The effects of interstimulus onset interval and stimulus duration. *Perception & Psychophysics* 15, 1 (1974), 1–6. https://doi.org/10.3758/BF03205819
- [16] Seungyon Claire Lee and Thad Starner. 2010. BuzzWear: Alert Perception in Wearable Tactile Displays on the Wrist. In *Proceedings of the SIGCHI Conference on Human Factors in Computing Systems* (Atlanta, Georgia, USA) (*CHI* '10). Association for Computing Machinery, New York, NY, USA, 433–442. https://doi.org/10.1145/1753326.1753392
- [17] Ville Lehtinen, Antti Oulasvirta, Antti Salovaara, and Petteri Nurmi. 2012. Dynamic Tactile Guidance for Visual Search Tasks. Association for Computing Machinery, New York, NY, USA, 445–452. https://doi.org/10.1145/2380116.2380173
- [18] Troy McDaniel, Morris Goldberg, Daniel Villanueva, Lakshmie Narayan Viswanathan, and Sethuraman Panchanathan. 2011. Motor learning using a kinematic-vibrotactile mapping targeting fundamental movements. In Proceedings of the 19th ACM international conference on Multimedia. ACM.
- [19] Gunhyuk Park and Seungmoon Choi. 2018. Tactile Information Transmission by 2D Stationary Phantom Sensations. In Proceedings of the 2018 CHI Conference on Human Factors in Computing Systems (Montreal QC, Canada) (CHI '18). Association for Computing Machinery, New York, NY, USA, 1–12. https://doi.org/10.1145/3173574.3173832
- [20] Max Pascher, Uwe Gruenefeld, Stefan Schneegass, and Jens Gerken. 2023. How to Communicate Robot Motion Intent: A Scoping Review. In Proceedings of the 2023 CHI Conference on Human Factors in Computing Systems - CHI '23. https: //doi.org/10.1145/3544548.3580857
- [21] Jukka Raisamo, Roope Raisamo, and Veikko Surakka. 2009. Evaluating the effect of temporal parameters for vibrotactile saltatory patterns. In Proceedings of the 2009 international conference on Multimodal interfaces. ACM. https://doi.org/10. 1145/1647314.1647381
- [22] Ismo Rakkolainen, Ahmed Farooq, Jari Kangas, Jaakko Hakulinen, Jussi Rantala, Markku Turunen, and Roope Raisamo. 2021. Technologies for Multimodal Interaction in Extended Reality - A Scoping Review. *Multimodal Technologies and Interaction* 5, 12 (2021). https://doi.org/10.3390/mti5120081
- [23] Carl E. Sherrick and Ronald Rogers. 1966. Apparent haptic movement. Perception & Psychophysics 1 (1966), 175–180.
- [24] Daniel Spelmezan, Mareike Jacobs, Anke Hilgers, and Jan Borchers. 2009. Tactile Motion Instructions for Physical Activities. In Proceedings of the SIGCHI Conference on Human Factors in Computing Systems (Boston, MA, USA) (CHI '09). Association for Computing Machinery, New York, NY, USA, 2243–2252. https://doi.org/10.1145/1518701.1519044
- [25] Hong Z. Tan, Robert Gray, J. Jay Young, and Ryan Traylor. 2003. A Haptic Back Display for Attentional and Directional Cueing. Vol.3.No.1., Haptics-e, 11-June-2003 (2003).

CHI EA '23, April 23-28, 2023, Hamburg, Germany

- [26] B. Weber, S. Schatzle, T. Hulin, C. Preusche, and B. Deml. 2011. Evaluation of a vibrotactile feedback device for spatial guidance. In 2011 IEEE World Haptics Conference. IEEE, 349–354. https://doi.org/10.1109/WHC.2011.5945511
- [27] Juan Wu, Yu Ding, Dejing Ni, Guangming Song, and Wei Liu. 2013. Vibrotactile Representation of Three-Dimensional Shape and Implementation on a Vibrotactile Pad. Sensors and Materials (2013), 79–97. https://doi.org/10.18494/sam.2013. 855

Max Pascher et al.